## SUMMARISED DRAFT ACCOUNTS 2007/08

## **Held to Account**

The Council's accounts are the main way in which we demonstrate how public money is used by the Council. The full set of draft accounts, for the year ended 31<sup>st</sup> March 2008, was presented to the Council's Governance Committee on 30<sup>th</sup> June 2008 (the report can be accessed via the Council's web site, or you can request a printed copy - please see contacts at the end of this summary).

This summary has been produced to provide a quick, straightforward overview of the full accounts.

# **Income and Expenditure Account**

TOTAL (SURPLUS)/DEFICIT FOR THE YEAR

The Income and Expenditure account shows how much the Council spent in the year on providing its services.

For 2007/08 there was an overall surplus of £151k, compared to a planned deficit of £103k. The increased surplus was mainly due to savings on Housing & Council Tax Benefits, a reduction in pension costs and some expenditure that was delayed until 2008/09.

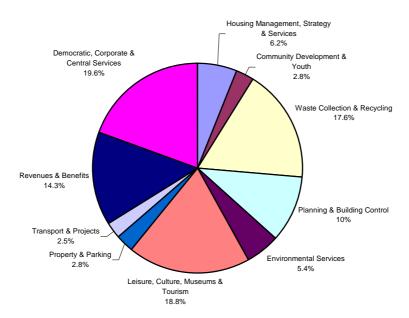
The summarised Income and Expenditure account is shown below:

|  | 2007/08<br>Gross<br>Expenditure | 2007/08<br>Gross<br>Income | 2007/08<br>Net<br>Expenditure |
|--|---------------------------------|----------------------------|-------------------------------|
|  | £000                            | £000                       | £000                          |
| Housing Management, Strategy & Services  | 18,866                          | (17,836)                   | 1030                          |
| Community Development & Youth            | 705                             | (245)                      | 460                           |
| Waste Collection & Recycling             | 3,899                           | (1,002)                    | 2,897                         |
| Planning & Building Control              | 2,838                           | (1,178)                    | 1,660                         |
| Environmental Services                   | 1,017                           | (116)                      | 901                           |
| Leisure, Culture, Museums & Tourism      | 3,704                           | (589)                      | 3,115                         |
| Property & Parking                       | 3,081                           | (2,615)                    | 466                           |
| Transport & Projects                     | 438                             | (23)                       | 415                           |
| Revenues & Benefits                      | 36,949                          | (34,580)                   | 2,369                         |
| Democratic, Corporate & central Services | 4,293                           | (1,053)                    | 3,240                         |
| Total                                    | 75,790                          | (59,237)                   | 16,553                        |
| Financing Adjustment                     |                                 |                            | 344                           |
| Local Taxation & Government Grant:       |                                 |                            |                               |
| Council Tax Income                       |                                 |                            | (7,045)                       |
| Collection Fund Surplus                  |                                 |                            | (46)                          |
| Non Domestic Rates                       |                                 |                            | (8,526)                       |
| Government Grants                        |                                 |                            | (1,431)                       |
| Total                                    |                                 | _                          | (17,048)                      |
|  |                                 |                            |                               |

(151)

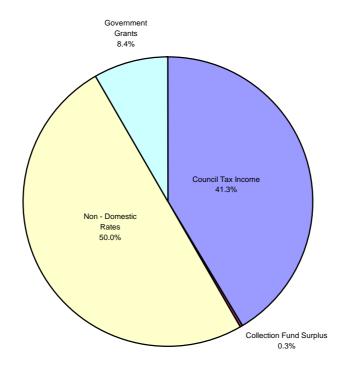
The surplus will be held in earmarked and general reserves to fund activities in later years and to maintain the financial health of the authority.

# **Expenditure**



The pie chart above shows where the Council's expenditure of £16.55m was spent.

# **Income**



The pie chart above shows the main sources of income for the year.

#### Notes: -

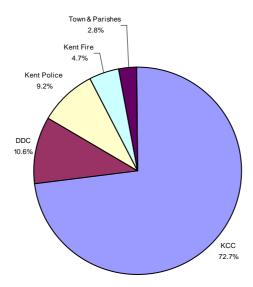
"Non Domestic Rates" are collected by the Council from businesses in the district. However, the amounts collected are then paid into a national pool maintained by government who then re-distribute them.

Revenue Support Grant is received directly from Government.

The Council Tax income is paid to the Council by the residents of the district. However, the amount shown is the amount of Council Tax retained by the district for its own use, and to meet the precepts of the various town and parish councils. Most of the Council Tax collected is paid to other authorities.

# **Where Your Council Tax Goes**

The pie chart below shows where your Council Tax goes. Dover District Council keeps 10.6% of the Council Tax for its own use. Over 70% goes to Kent County Council and is used to fund the range of services that the County provides.



#### **Housing Services**

The Council maintains a housing stock of around 4,640 houses and flats. Income and expenditure is maintained in a separate account called the "Housing Revenue Account" (HRA). The HRA is mainly financed from council house rents and service charges. A summary of the account is provided below.

# Housing Revenue Account – Income and Expenditure Account for the Year Ended 31/03/08

| HOUSING REVENUE ACCOUNT                 | Original Budget<br>2007/08 | Actual 2007/08 | Variance |
|---|----------------------------|----------------|----------|
| INCOME                                  |                            |                |          |
| Dwelling Rents                          | (15,493)                   | (15,422)       | 71       |
| Non-dwelling Rents                      | (326)                      | (338)          | (12)     |
| Charges for Services and Facilities     | (992)                      | (1,043)        | (51)     |
| TOTAL INCOME                            | (16,811)                   | (16,803)       | 8        |
| EXPENDITURE                             |                            |                |          |
| Repairs and Maintenance                 | 4,413                      | 4,880          | 467      |
| Supervision and Management              | 4,105                      | 3,644          | (461)    |
| Negative Subsidy Entitlement (Incl MRA) | 4,720                      | 4,602          | (118)    |
| Capital                                 | 4,339                      | 2,764          | (1,575)  |
| TOTAL EXPENDITURE                       | 17,577                     | 15,890         | (1,687)  |
| Total Increase for the Year             | 766                        | (913)          | (1,679)  |

# **The Balance Sheet**

The Income and Expenditure account shown above reflects income and expenditure through the financial year. In contrast, the Balance Sheet is a "snapshot" of the financial position as at 31<sup>st</sup> March 2008.

The balance sheet shows the value of land and property, cash, money owed to the Council and money owed by the Council, loans and long-term borrowing.

| As at 31 March                       | 2007      | 2008      |
|--------------------------------------|-----------|-----------|
|                                      | £000      | £000      |
| Value of land and property           | 320,546   | 331,134   |
| Investments and cash in bank         | 26,769    | 30,233    |
| Money owed to Dover District Council | 5,852     | 5,068     |
| Money owed by Dover District Council | (13,531)  | (15,591)  |
| Loans outstanding                    | (4,004)   | (4,087)   |
| Long term liabilities                | (59,200)  | (57,711)  |
| Total assets less total liabilities  | 276,432   | 289,046   |
| Financed by                          |           |           |
| Financed by:                         | (0.740)   | (0.404)   |
| Revenue balances                     | (8,510)   | (9,401)   |
| Reserves and revaluation account     | 36,712    | 22,429    |
| Financial instruments adjustments    | (0)       | 174       |
| Deferred premiums and grants         | (7)       | (5)       |
| Capital financing                    | (304,627) | (302,243) |
| Total equity                         | (276,432) | (289,046) |

# **Audit of the Accounts**

The draft accounts are audited by an independent auditor each year to ensure that they present fairly the financial position of the Council. The Council's auditor is the Audit Commission.

## **Comments and Further Information**

The Statement of Accounts is a large document and is complied using the appropriate accounting practices. In order to provide this simpler summary it has been necessary to amend or aggregate some of the information. The full Statement of Accounts can be viewed at <a href="https://www.dover.gov.uk/finance">www.dover.gov.uk/finance</a>.

We hope that this summary is useful and easily understood. Your comments about the summary, its format and content are welcome. You can let us know your views, or ask for further information by writing to: -

The Leadership Support Unit Dover District Council White Cliffs Business Park Dover District Council Kent, CT16 3PJ

Or e-mail mandyweir@dover.gov.uk or michelletraylor@dover.gov.uk